

# **Round Canopy Fixtures**

3-Power Selectable & 3-Color Selectable







9,100

10,400

11,700

13,000

70

80

90

100



### **IS Canopy Series Detail Specifications:**

- Finish: White or Bronze
- IP Dating: Wet Location (IP65)
- Beam Angle: 150°

Project:

Type:

Part#:

- Chip: SMD 2835, R9 >50, CRI >80
- 3 Step MacAdam Ellipses
- Operating Temperature: -4° 124° F
- Lens: Clear Ribbed
- Average life (L70) of 50,000 hours

### **Applications:**

- Utility & Storage
- Garage & Parking Structures
- Dock and loading
- Soffits
- Outdoor corridor
- Commercial and Industrial

#### **Product Information:**

- Sturdy di-cast aluminum housing finished with corrosion free powder coat
- Four 1/2" knockouts: 1 one each side for convenient installation
- Twist-C Technology
- Select-N-Switch Technology

#### **Driver Options:**

- •UNV: 120-277V 0-10V Dimmable
- THD: <15% (=/-5% tolerance), PF >0.9, 50/60Hz
- Isolated Driver
- Flicker Free

### **Mounting & Installations:**

- 30 or 40 J-Box Surface Mount
- 3/4" Pendant Mount

#### **Certifications:**

- UL Listed for USA and CA
- DLC Listed
- Approved for CA T24
- 5 Year Limited Warranty
- FCC CFR 47, GCC Part 15, Subpart B:2017



**Motion Sensor** 

	\	\	

Series

Wattage ISCNPYR -Round Slim 5WS55 Canopy Light 22/30/38.5/47/55W 120-277V 5WS100 60/70/80/90/100W 120-277V

COLOR **EMB** 3CS 30/40/50K

(Blank) No Emergency Back-Up **EMB** 90 Min. Emergency Back-up

Optional Accessories (Order Separately)

#### Sensor Remote

#### ISHB01DMS-A

Bi-Level Motion + Daylight Sensor

#### ISHB03R

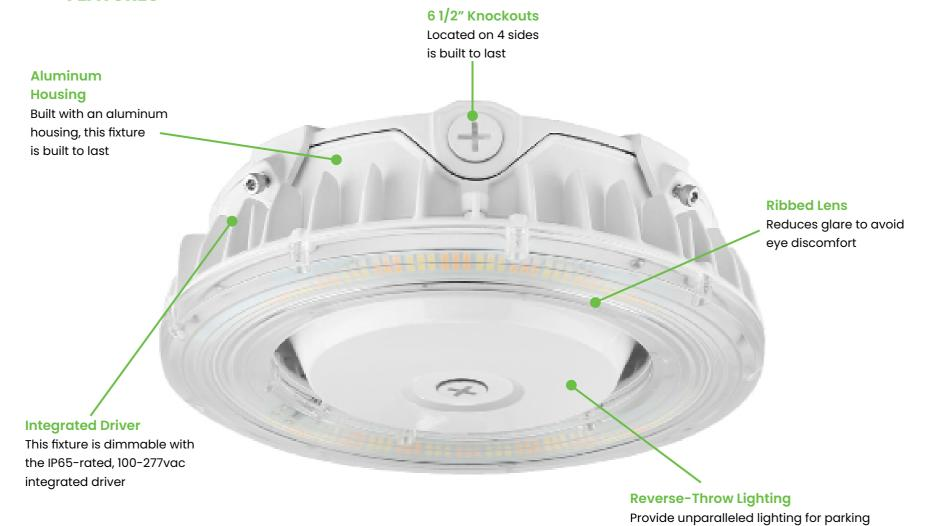
Remote for HB01DMS-A



# **Round Canopy Fixtures**

3-Power Selectable & 3-Color Selectable

#### **FEATURES**





5-Watt Selectable
Select between 5 different
wattages



3-Color Selectable
Select between 3 different
colors

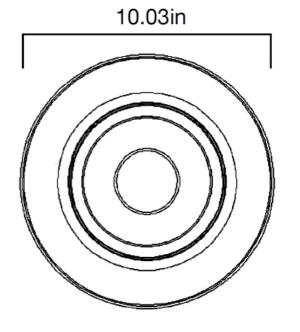
structures with unique reverse-throw lighting, which emites light upward as well as down

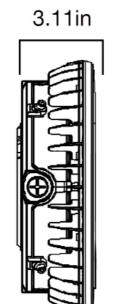


## **Round Canopy Fixtures**

3-Power Selectable & 3-Color Selectable

#### **DIMENSIONS**





## **Mounting:**

- Easy surface mount installation with universal mounting plate
- Easy 1" Ø pendant mount/stem installation
- Pre-wired circuit wiring built in (3 in / 3 out)
- 3/4" Ø Knockouts located on 4 sides

Model	Voltage	Watts	Lumens	Color	CRI
ISCNPYR-5WS55CS3-WH	120-277V	22/30/38.5/47/55w	145lm/w	30/40/50k	>80
ISCNPYR-5WS100CS3-WH	120-277V	22/30/38.5/47/55w	145lm/w	30/40/50k	>80
ISCNPYR-5WS55CS3-BZ	120-277V	22/30/38.5/47/55w	145lm/w	30/40/50k	>80
ISCNPYR-5WS100CS3-BZ	120-277V	22/30/38.5/47/55w	145lm/w	30/40/50k	>80

#### **ACCESSORIES**

Accessory Model	Description		
ISHB03R	Remote for HD Sensors130lm/w		
ISHB01DMS-A	Motion+Daylight Sensor (HB03R Remote Req)		



ISHB03R Controller



HB01DMS-A Sensor